
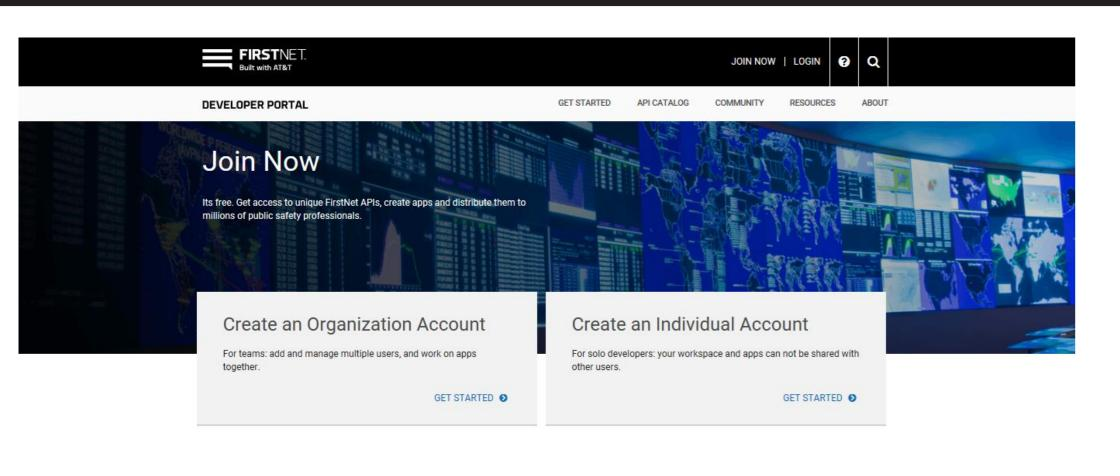
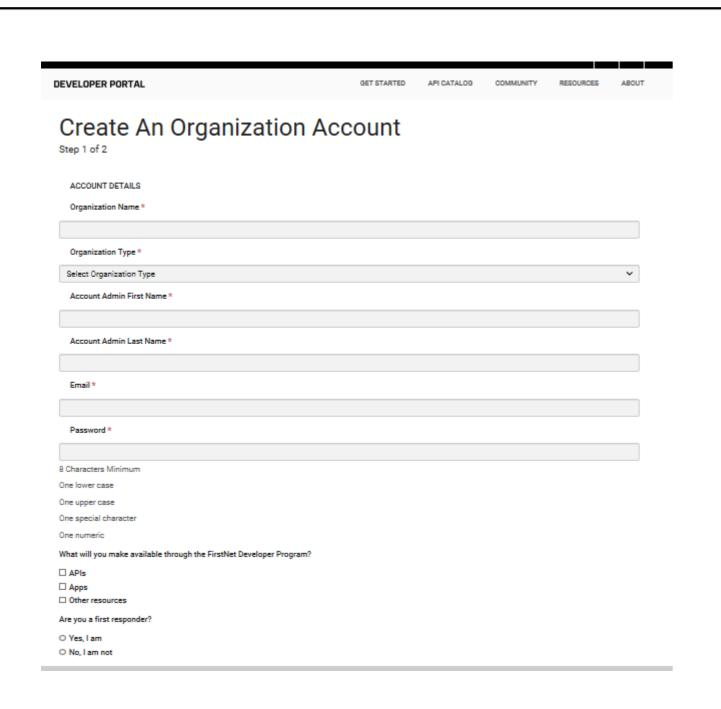
# FirstNet Developer Program Instructional User Guide





#### FIRSTNET DEVELOPER PROGRAM – JOIN THE PROGRAM





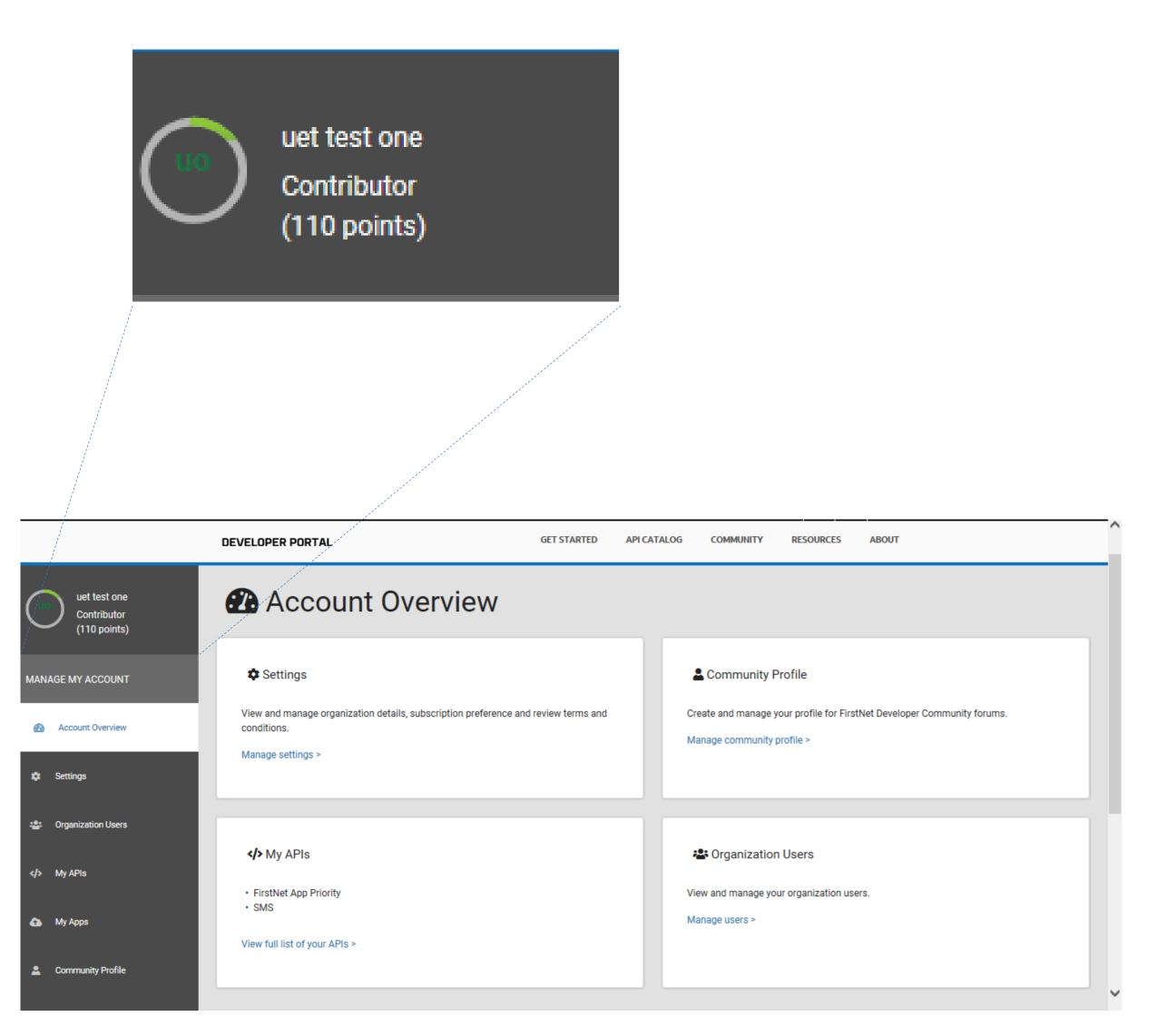
## Joining the program is Free and as simple as One, Two, Three

- 1. Go to <a href="https://www.firstnet.com/developer">www.firstnet.com/developer</a>, Click Join Now
- Select to register <u>EITHER</u> a) Organizational account (use this if you are part of a company or agency) <u>OR</u> b) an Individual Account (use this if you are an individual developer). Follow the steps to complete the registration.
- 3. Go to your email inbox, open the mail from FirstNet Developer program and Click on the link to validate your email address

## FirstNet subscriber? You are already in, just Login

1. Go to <a href="www.firstnet.com/developer">www.firstnet.com/developer</a>, Click <a href="Login">Login</a>
Use your FirstNet credentials. FirstNet subscribers are by default members of the FirstNet Developer program.

#### FIRSTNET DEVELOPER PROGRAM – MANAGE ACCOUNT SETTINGS



#### Manage Your Account Settings

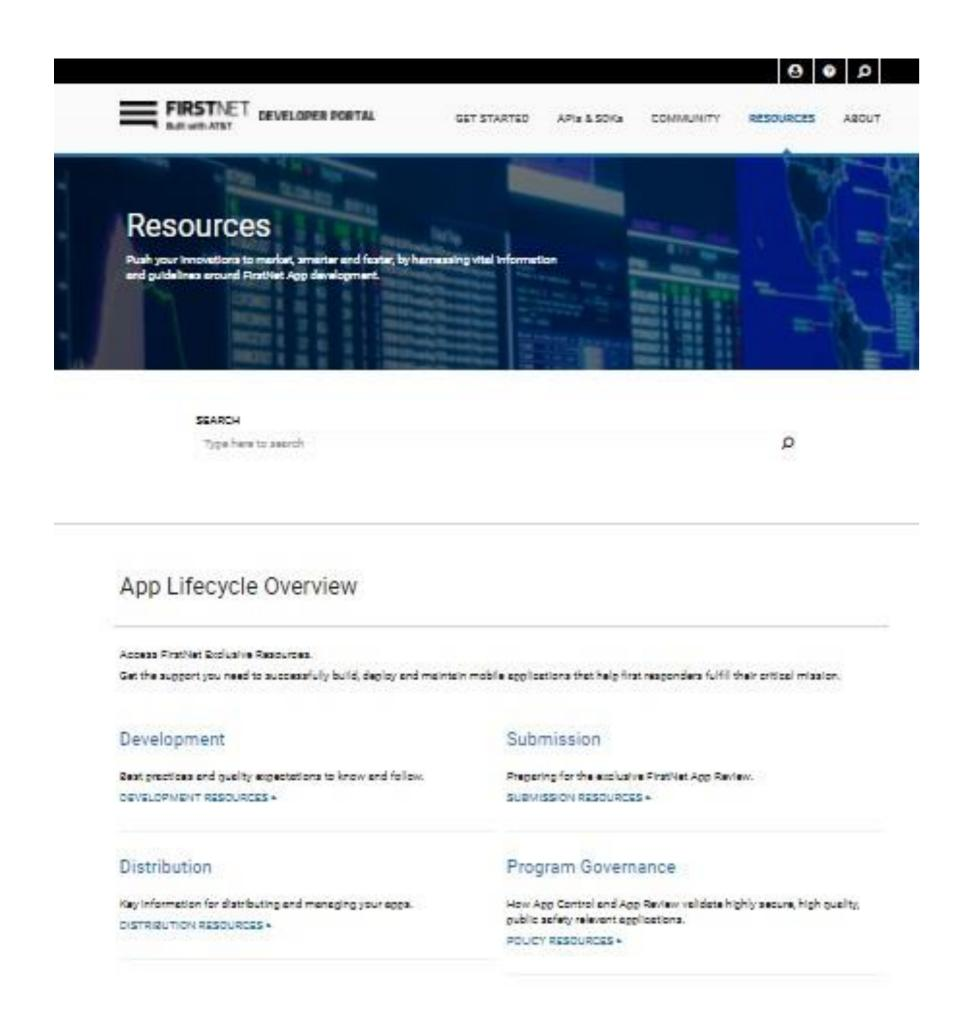
- Go to <u>www.firstnet.com/developer</u>, **Sign-In**
- 2. Click on the equipment icon in the top right corner
- 3. Select '*Manage My Account*', to view or edit account
- Your **Engagement Points** are shown on the top left Engagement Points show user engagement
- 5. Ways to earn **Engagement Points** 
  - Apps in the App Catalog
  - Reviewing, Using APIs from the API Catalog
  - Blogs, Tell Us Your Story, Forum contributions

#### **Engagement Levels**

- Beginner (0-49 points)
- Explorer (50-99 points)
- Contributor (100-199 points)
- Collaborator (200-299 points)
- (300+ points) Promoter

XX

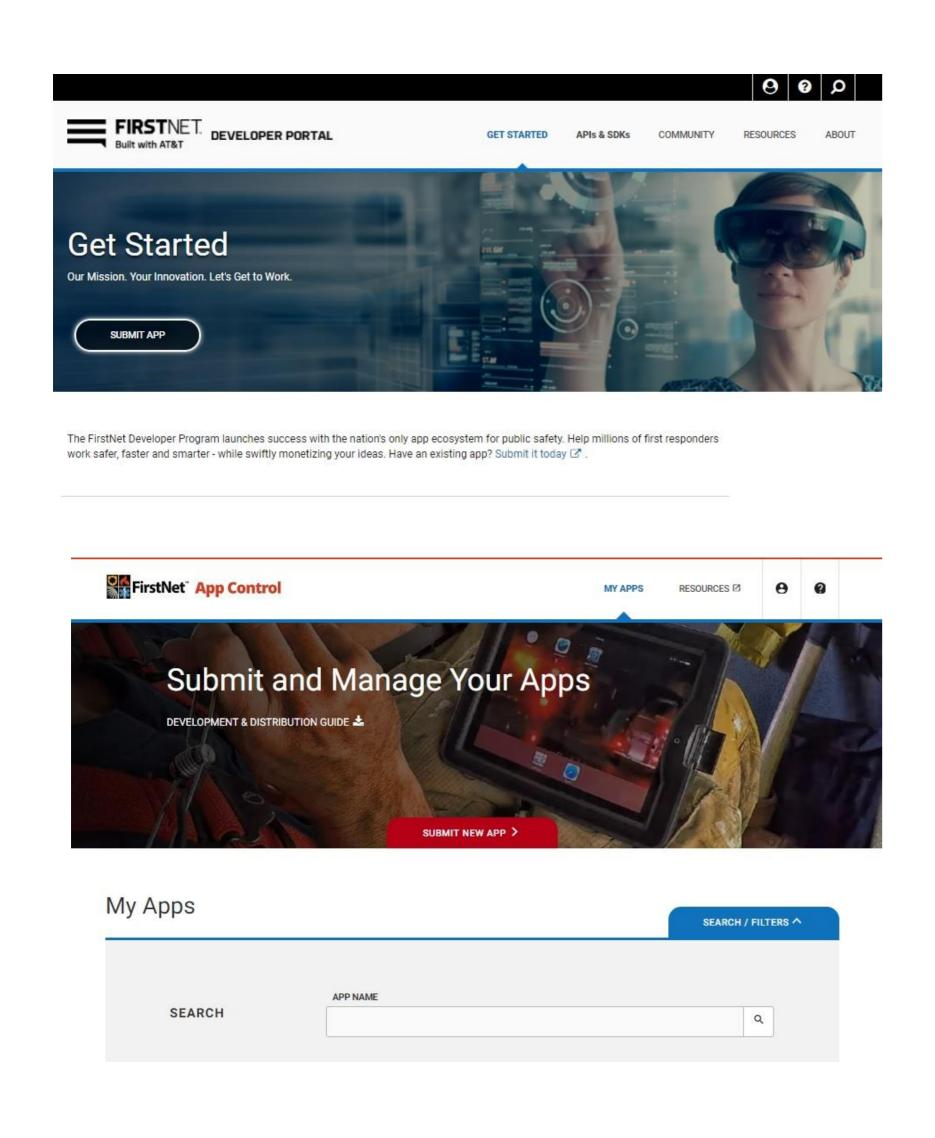
#### FIRSTNET DEVELOPER PROGRAM – SUBMIT APPS FOR REVIEW & APPROVAL (STEP 1 OF 2)



#### STEP 1: GET APP SUBMISSION PACKAGE READY

- 1.1 Decide FirstNet Verified or FirstNet Certified status for your app. Review requirements for certification levels <a href="here">here</a>
- 1.2 Complete FirstNet Submission Checklist FirstNet Verified and FirstNet Certified have different checklists; download the checklist <a href="here">here</a> and fill it out.
- 1.3 **For FirstNet Certified only:** Get a Code Scan report from one of the approved security products. Approved products listed <a href="here">here</a> under *Test* section. Address all Severity 1 and 2 security vulnerabilities and document them in the report
- 1.4 Create Video Optimizer report (optional item)
  Download Video Optimizer for free <a href="here">here</a>, run your app through it and generate report. Address resource usage inefficiencies.

#### FIRSTNET DEVELOPER PROGRAM – SUBMIT APPS FOR REVIEW & APPROVAL (STEP 2 OF 2)

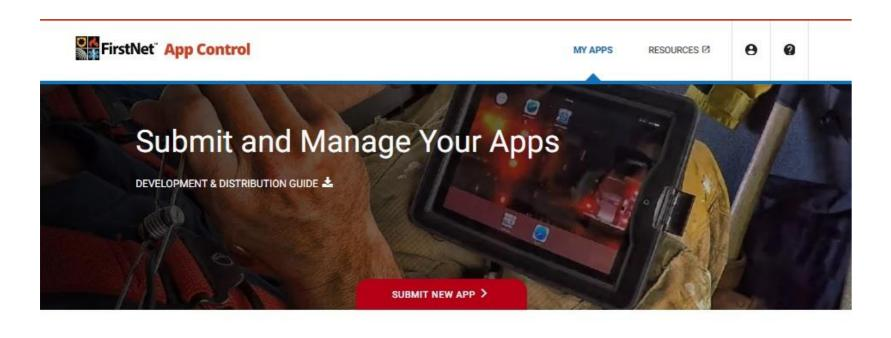


#### STEP 2: SUBMIT YOUR APP PACKAGE FOR REVIEW

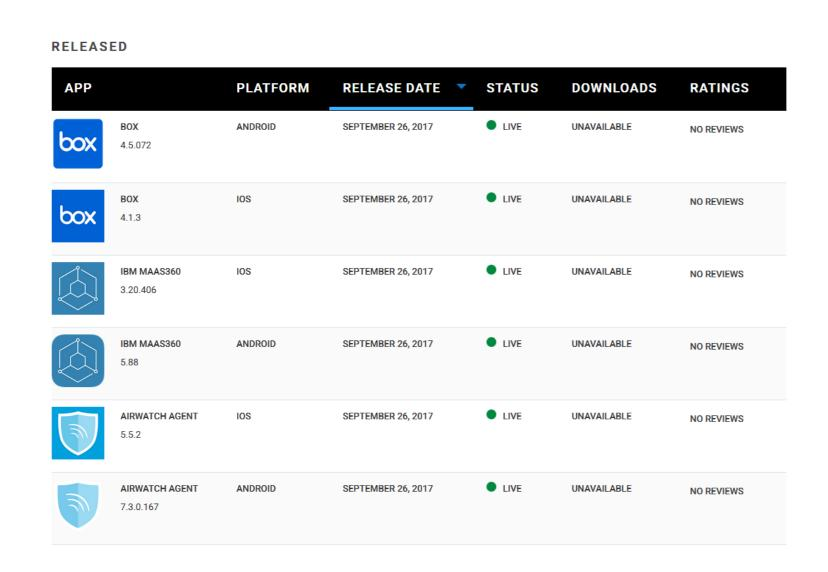
- 2.1 Login to the FirstNet Developer Portal at <a href="https://www.firstnet.com/developer">www.firstnet.com/developer</a>
- 2.2 Select 'Get Started' from the menu, Click 'Submit' on the drop-down menu
- 2.3 That opens FirstNet App Control. On FirstNet App Control, Click the red 'Submit New App' button
- 2.4 Follow the step-by-step instructions

Note: You will need the following to complete your submission 1. Completed checklist, 2. Scan report, 3. Video Optimizer report, 4. App binary, 5. App images

#### FIRSTNET DEVELOPER PROGRAM – MANAGE APPS



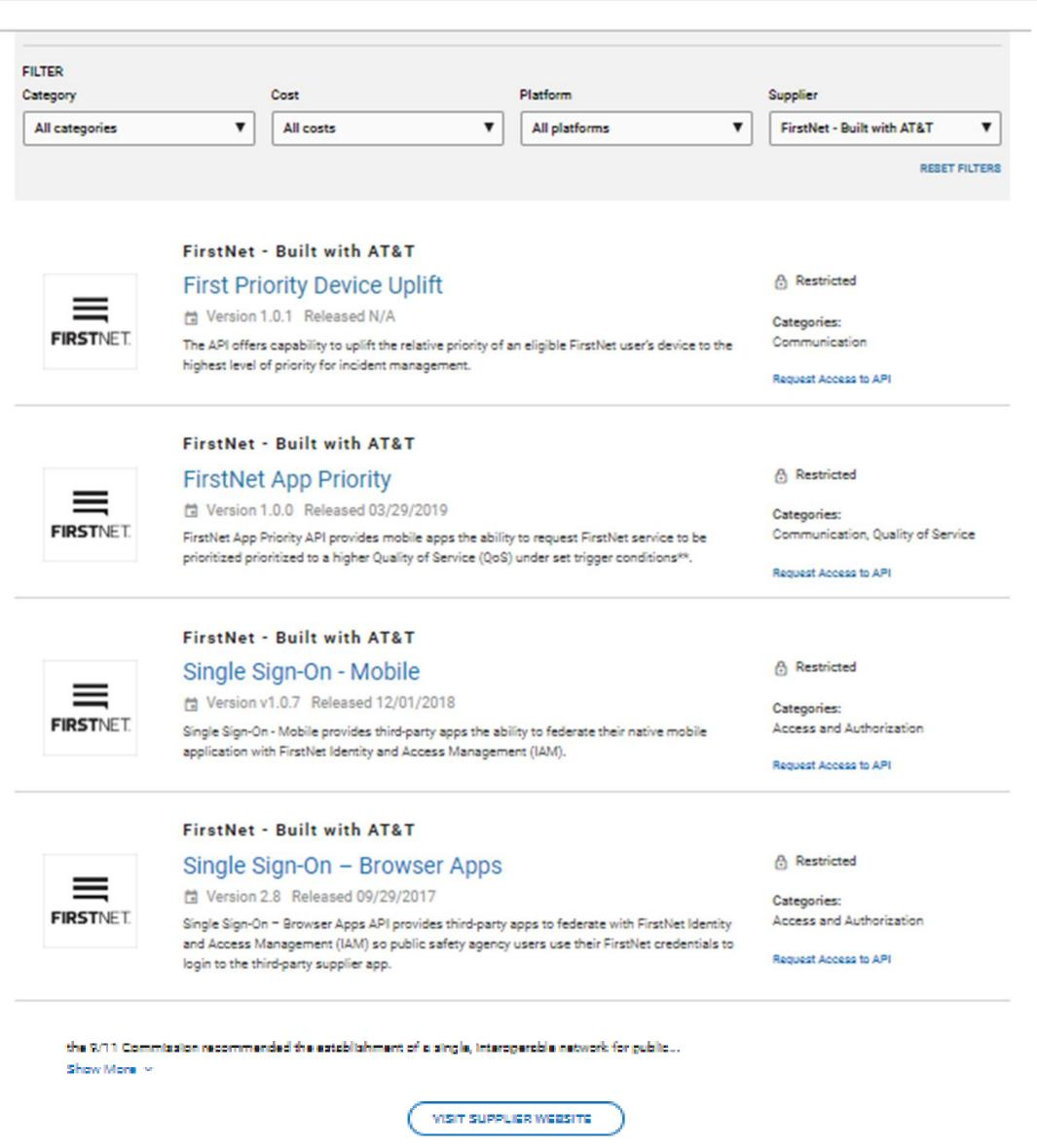




#### TRACK APP DOWNLOADS AND REVIEWS

- 2.1 Login to the FirstNet Developer Portal at <a href="https://www.firstnet.com/developer">www.firstnet.com/developer</a>
- 2.2 Select 'Get Started' from the menu, Click 'Distribute' on the drop-down menu
- 2.3 Scroll down the page, Click the 'Manage App' button
- 2.3 FirstNet App Control opens on a new tab
- 2.4 Scroll down the page to the **Released Apps** section, Downloads and Reviews are listed for each app

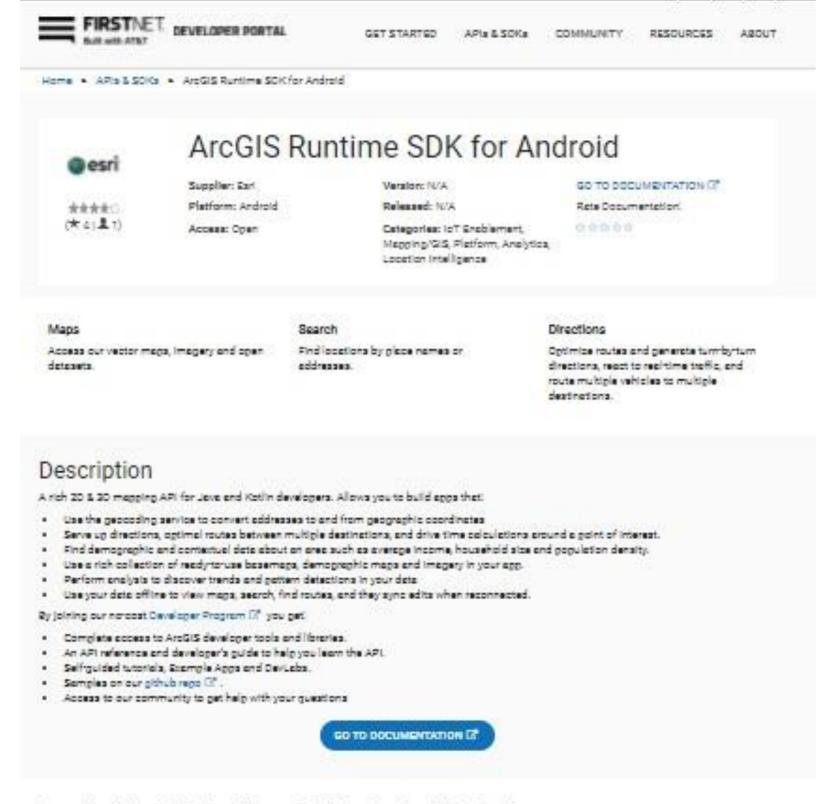
#### FIRSTNET DEVELOPER PROGRAM – USE FIRSTNET APIS



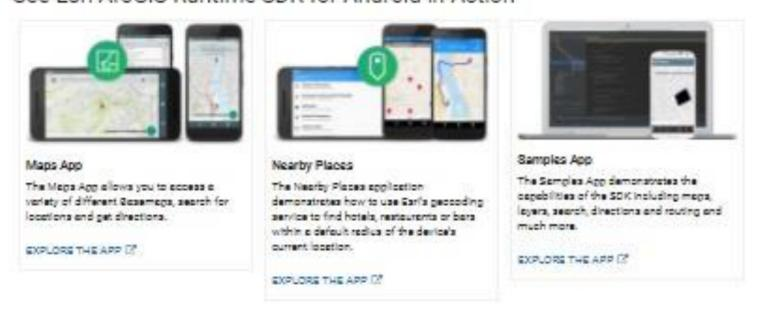
## DIFFERENTIATE YOUR APPS WITH EXCLUSIVE FIRSTNET CAPABILITIES

- 1. Login to Developer Portal here
- 2. Click on API Catalog on the menu
- 3. Scroll down to FirstNet APIs, click on *Request Access*There are 4 FirstNet APIs, select the one you are interested in
  - Single Sign-On Mobile apps
  - Single Sign-On Browser apps
  - App Priority
  - Device Uplift
- 4. Complete the Request Access Form and submit
- FirstNet API team will contact you or respond via email from FirstNet Developer Support system to evaluate your request
- 6. If approved, you will get access to API documentation,

#### FIRSTNET DEVELOPER PROGRAM – MAKE APIS AVAILABLE ON FIRSTNET



#### See Esri ArcGIS Runtime SDK for Android in Action

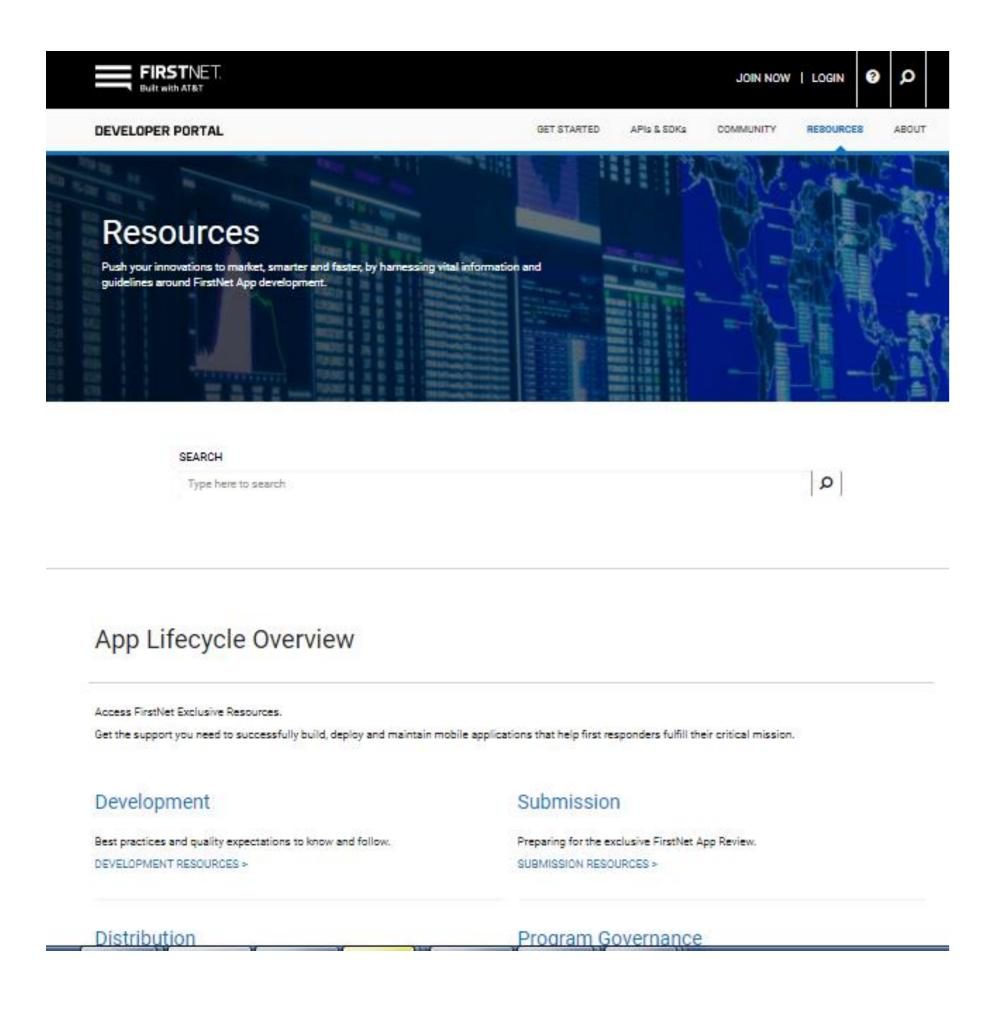


## INTERESTED IN MARKETING YOUR PUBLIC SAFETY RELEVANT API THROUGH FIRSTNET – FOR FREE

- 1. Send us a Ticket <a href="here">here</a> or Write to us <a href="here">here</a>
- 2. Once the API is approved for FirstNet, join the FirstNet API Partner program by executing the API Partner Program Agreement
- 3. Provide us relevant API documentation
- 4. Once the API is published, support and maintain quality standards for the API
- 5. There is no fee to make your APIs available on FirstNet

XX

#### FIRSTNET DEVELOPER PROGRAM – MAKE RESOURCES AVAILABLE



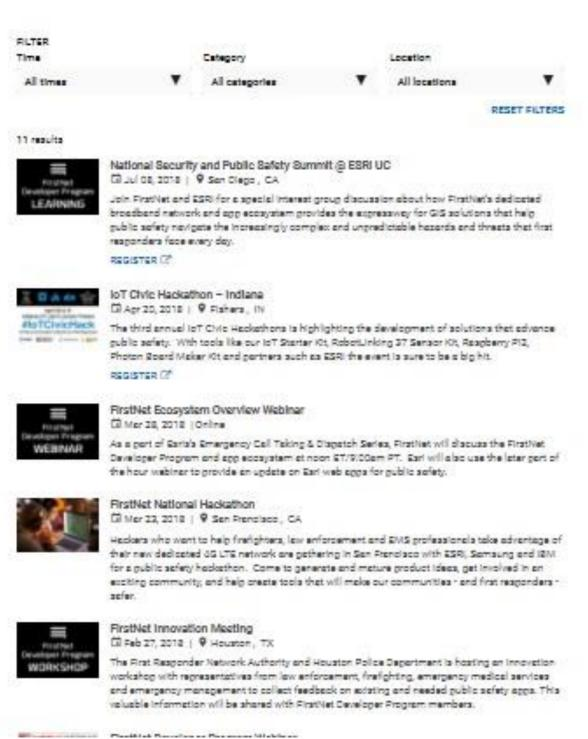
### INTERESTED IN MAKING PUBLIC SAFETY APP RESOURCES AVAILABLE THROUGH FIRSTNET

- 1. Send us a Ticket <a href="here">here</a> (preferred) or Write to us <a href="here">here</a>
- 2. Once your request is received, FirstNet program will contact you to gather more information and discuss. We accept resources that FirstNet Team deems appropriate for the FirstNet Developer Program
- 3. Provide us information about the resource in our template
- 4. Once the information is received, we will publish it in a subsequent update cycle
- 5. There is no fee to make your resources available on FirstNet

#### FIRSTNET DEVELOPER PROGRAM – ENGAGE IN THE FIRSTNET COMMUNITY

#### Events





#### ATTEND PUBLIC SAFETY EVENTS

- 1. If you are from public safety agency and want to be a speaker or a judge at our hackathons, write to us <a href="here">here</a>
- 2. You can register to attend our events here

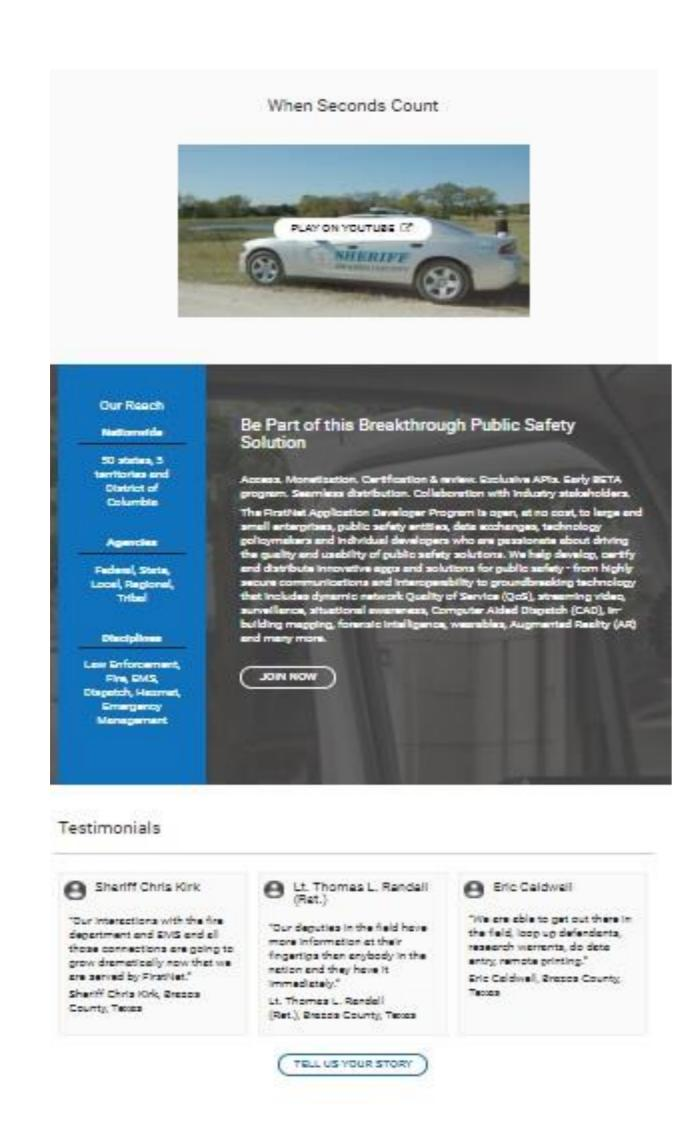
#### **INTERESTED IN WRITING A BLOG**

- 1. Let us know you are interested <u>here</u>
- 2. We will send you a template to write your blog or we can have someone interview you and put a draft blog together for your review

#### PARTICIPATE IN DISCUSSIONS ON OUR FORUMS

1. Access Forum threads <u>here</u>

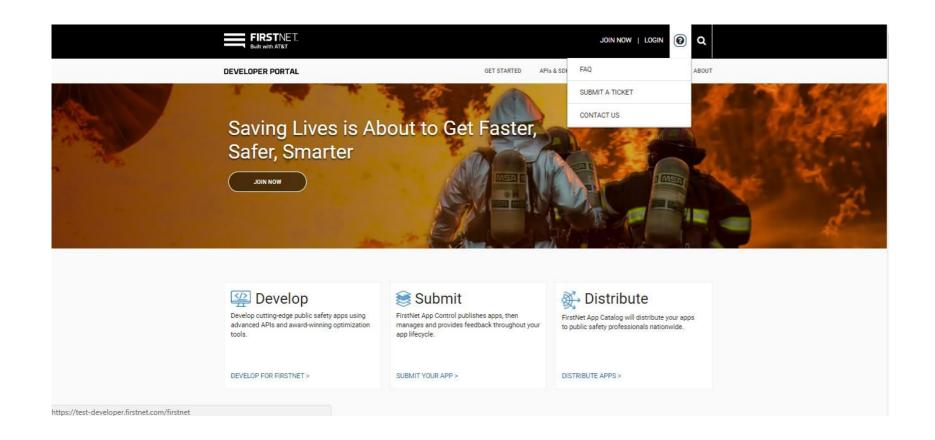
#### FIRSTNET DEVELOPER PROGRAM – TELL US YOUR FIRSTNET STORY



# Do you have a FirstNet or public safety story you want to share with the community?

- 1. Write to us here
- 2. Let us help you share that story

#### FIRSTNET DEVELOPER PROGRAM – HELP CENTER



#### Need help? Here are a couple of ways to get help

1. Click here for the Help Center

Select Frequently Asked Questions (FAQs) or

Select Submit a Ticket, or

Select Contact Us

2. You may Search the site, by clicking on the 'search' icon on the top right of the Header

